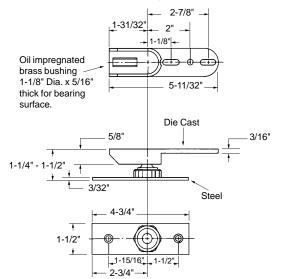
Commercial Door Pivots	11-2 to 11-8
Flush Bolts	11-8 to 11-9
Mall Door Rollers, Guides & Other Accessories	11-9 to 11-11
Hinges	11-11 to 11-13
Bolts, Machine Bolts, Mounting Studs	11-14 to 11-16
Electric Strikes	11-17
Maximum Security Locks & Accessories	11-17 to 11-18
Locks, Handles & Accessories	11-18 to 11-19, 11-20
Key Cylinders, Thumb Turn Cylinders	11-19 to 11-20
Commercial Door Chain	11-20
Door Holders, Stoppers	11-20 to 11-22
Door Stop Clips	11-23
Core Tool	11-23
Miscellaneous Hardware	11-23
Door Closers & Accessories	11-24 to 11-31
Mail Slots	11-31 to 11-32
Thresholds	11-32
Lineals	11-32 to 11-35

•Adjustable end load floor pivot set for bottom door rail channel depth of 7/8". Bottom door clearance is adjustable from 3/8" to 5/8".



#### **Bottom Centre Hung Door Pivot**

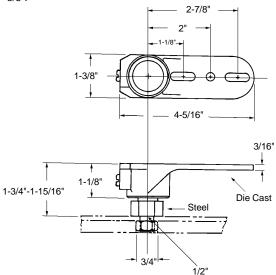
Part Number

#### 11-1513

Maximum Weight Capacity: 200 Lbs. Unit: Set Bulk: 5 Sets

Manufactured By: Dorma

•Adjustable side load threshold pivot set for bottom door rail channel depth of 1-9/16". Bottom door clearance is adjustable from 3/16" to 3/8".



## **Bottom Centre Hung Door Pivot**

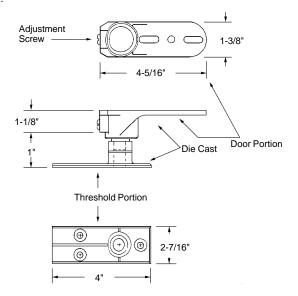
Part Number

#### 11-1515

Maximum Weight Capacity: 200 Lbs. Unit: Set Bulk: 5 Sets

Manufactured By: Dorma

•Adjustable side load floor pivot set for bottom door rail channel depth of 1-15/16". Base can be shortened for 1-9/16" bottom door rail channel depth. Bottom door clearance is adjustable from 5/16" to 1/2".



## **Bottom Centre Hung Door Pivot**

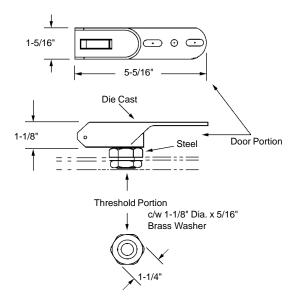
Part Number

#### 11-1516

Maximum Weight Capacity: 200 Lbs.
Unit: Set Bulk: 5 Sets

Manufactured By: Dorma

•Adjustable end load threshold pivot set for bottom door rail channel depth of 1-3/8". Bottom door clearance is adjustable from 3/16" to 7/16".



## **Bottom Centre Hung Door Pivot**

Part Number

#### 11-1618

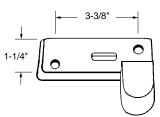
Maximum Weight Capacity: 200 Lbs.
Unit: Set Bulk: 5 Sets

Manufactured By: Dorma

## Left Hand Shown

# Top Frame Portion





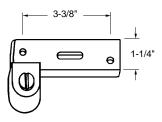
## **Commercial Door Pivot Set (4 pcs.)**

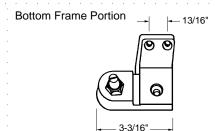
Part Number Hand 11-1550L Left 11-1550R Right

Material: Die Cast Finish: Aluminum

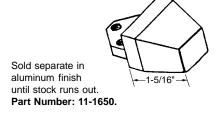
Unit: Set Bulk: 15 Sets Used By: Commercial Aluminum

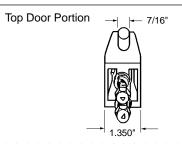
## **Bottom Door Portion**





## Right Hand Shown





## Commercial Offset Pivot Set (4 pcs.)

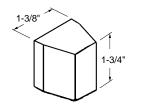
Finish Part Number Hand 11-1653L Left **Aluminum** 11-1653LB **Bronze** Left 11-1653R Right **Aluminum** 11-1653RB Right **Bronze** 

Material: Die Cast

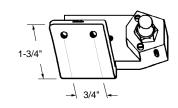
Unit: Set Bulk: 15 Sets Used By: Several Manufacturers

## **Bottom Door Portion**

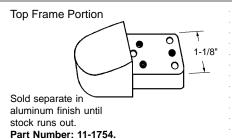
Top Frame Portion

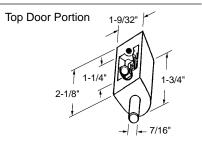


## **Bottom Frame Portion**



## Left Hand Shown





## Commercial Offset Pivot Set (4 pcs.)

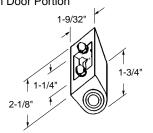
Part Number Hand 11-1757L Left 11-1757R Right

Material: Die Cast Finish: Aluminum

Unit: Set Bulk: 15 Sets

Used By: Aluminex

#### **Bottom Door Portion**

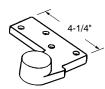


#### **Bottom Frame Portion**

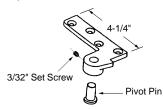


## Left Hand Shown





## Top Door Portion



## **Commercial Door Pivot Set (4 pcs.)**

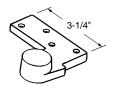
Part Number Hand 11-1777L Left 11-1777R Right

Material: Forged Bronze Finish: Silver Painted

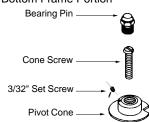
Unit: Set Bulk: 3 Sets

Manufactured By: L.C.N.

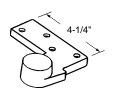
## **Bottom Door Portion**



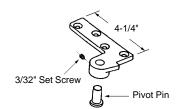
## **Bottom Frame Portion**



## Top Frame Portion



## Top Door Portion



## Left Hand Shown

## Commercial Door Pivot Set (4 pcs.)

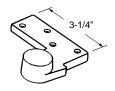
Part Number Hand 11-1775L Left 11-1775R Right

Material: Forged Bronze Finish: Silver Painted

Unit: Set Bulk: 3 Sets

Manufactured By: L.C.N.

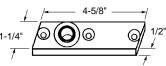
## **Bottom Door Portion**



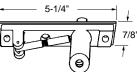
## **Bottom Frame Portion**



Top Frame Portion



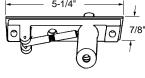
Top Door Portion



## Center Hung



#### **Door Portion**



## 1/2" I.D. Ball Bearing Pivot Set (4 pcs.)

Part Number

## 11-1517B

Material: Forged Bronze Finish: Silver Painted

Unit: Set Bulk: 3 Sets

Manufactured By: L.C.N.

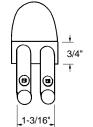
## **Bottom Frame Portion**



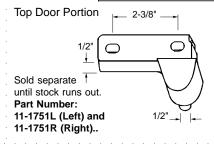
•Replaces old style Pitco pivot (discontinued).

## Left Hand Shown

## Top Frame Portion



Sold separate until stock runs out.
Part Number: 11-1752.



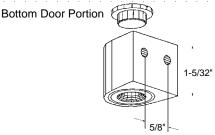
## Commercial Door Pivot Set (4 pcs.)

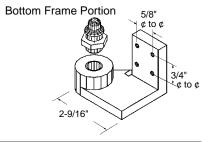
Part Number Hand
11-1750L Left
11-1750R Right

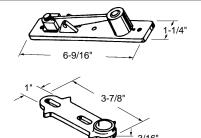
Material: Die Cast Finish: Aluminum

Unit: Set Bulk: 15 Sets

Used By: Pitco







# Commercial Door Pivot — Centre Hung Top Frame & Top Door

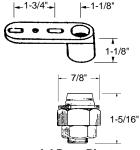
Part Number

## 11-1510

Material: Aluminum/Brass Bushing

Finish: Aluminum

Unit: Set Bulk: 5 Sets Manufactured By: Jackson



## Commercial Door Pivot — Centre Hung

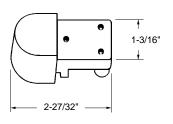
Part Number

## 11-1512

Material: Aluminum/Brass Bushing

Finish: Aluminum

Unit: Set Bulk: 5 Sets Manufactured By: Jackson



## Commercial Door Pivot — Top Frame Portion

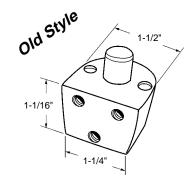
Part Number Finish

11-1600 Aluminum 11-1600B Bronze

Material: Die Cast

Unit: Each Bulk: 15 Pcs.

Used By: Kawneer



# Commercial Door Pivot — Top Door Portion

Part Number Finish

11-1601-1 Painted Silver

Material: Die Cast

Unit: Each Bulk: 5 Pcs.

Used By: Kawneer



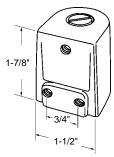
# Commercial Door Pivot — Top Door Portion

Part Number Finish
11-1601 Aluminum
11-1601B Bronze

Material: Die Cast

Unit: Each Bulk: 15 Pcs.

Used By: Kawneer



# Commercial Door Pivot — Bottom Door Portion

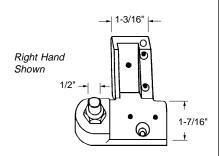
Part Number Finish

11-1602 Painted Silver 11-1602B Painted Brown

Material: Die Cast

Unit: Each Bulk: 15 Pcs.

Used By: Kawneer



## Commercial Door Pivot — **Bottom Frame Portion**

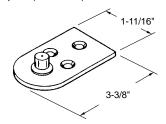
Part Number 11-1603L Left 11-1603R Right

Material: Die Cast

Unit: Each Bulk: 15 Pcs.

Used By: Kawneer

•c/w 1/2" aluminum shim, same shape as pivot (not shown).



## Commercial Door Pivot — **Bottom Offset Frame Portion**

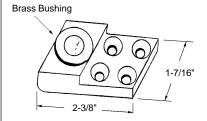
Part Number

11-1607

Material: Steel Finish: Natural

Bulk: 5 Pcs. Unit: Each

Used By: Kawneer



## **Bottom Centre Hung Pivot**

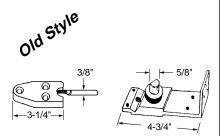
Part Number

11-1609

Material: Aluminum Finish: Natural

Bulk: 5 Pcs. Unit: Each

Used By: Kawneer



## Commercial Door Pivot — **Bottom Frame & Door Portion**

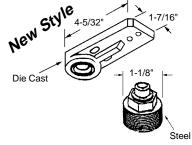
Part Number

11-1610

Material: Die Cast Finish: Natural

Unit: Set Bulk: 5 Sets

Used By: Kawneer



## Centre Hung Door Pivot — **Bottom Frame & Door Portion**

Part Number

11-1610A

Material: Die Cast/Steel

Finish: Natural

Unit: Set Bulk: 5 Sets

Used By: Kawneer



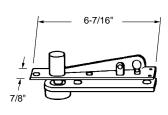
## **Intermediate Offset Pivot**

Part Number Hand 11-1779L Left 11-1779R Right

Material: Forged Bronze Finish: Silver Painted

Unit: Set Bulk: 3 Sets

Manufactured By: L.C.N.



## Top Centre Hung — Frame & Door Portion

Part Number

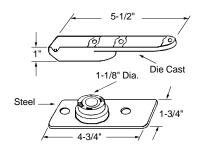
11-1517A

Material: Steel Finish: Brown

Unit: Set Bulk: 3 Sets

Used By: Rixon

•Floor mount. ·Adjustable.



## Centre Hung — Door & Floor Portion

Part Number

11-1608

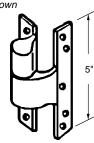
Material: Die Cast/Steel

Finish: Natural

Unit: Set Bulk: 3 Sets

Used By: Rixon



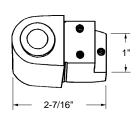


## **Intermediate Pivot**

Part Number Hand 11-1605L Left 11-1605R Right

Material: Die Cast Finish: Silver Painted

Unit: Each Bulk: 5 Pcs. Used By: Several Manufacturers



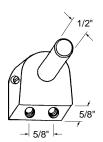
## Commercial Door Pivot — **Top Frame Portion**

Part Number Finish 11-1500 **Aluminum** 11-1500B **Bronze** 

Material: Aluminum

Unit: Each Bulk: 15 Pcs.

Used By: Zimmcor



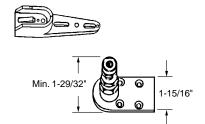
## Commercial Door Pivot — **Top Door Portion**

Part Number Finish 11-1501 **Aluminum** 11-1501B Bronze

Material: Aluminum

Unit: Fach Bulk: 15 Pcs.

Used By: Zimmcor



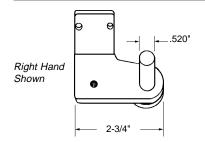
## Commercial Door Pivot -**Bottom Door & Floor Portion**

Part Number

11-1514

Material: Die Cast/Steel Finish: Silver Painted

Unit: Set Bulk: 5 Sets Used By: Several Manufacturers



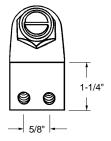
## Commercial Door Pivot — **Bottom Frame Portion**

Part Number Hand 11-1502L Left 11-1502R Right

Material: Steel Finish: Plated

Unit: Each Bulk: 15 Pcs.

Used By: Zimmcor



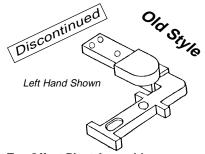
## Commercial Door Pivot — **Bottom Door Portion**

Part Number Finish 11-1503 Aluminum 11-1503B **Bronze** 

Material: Aluminum

Unit: Each Bulk: 15 Pcs.

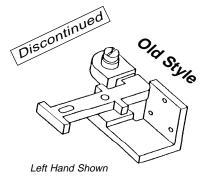
Used By: Zimmcor



## **Top Offset Pivot Assembly**

Part Number Hand 11-1700L Left 11-1700R Right Material: Extruded Aluminum

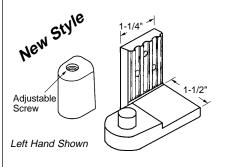
Finish: Natural Unit: N/A Used By: Prevost



## **Bottom Offset Pivot Assembly**

Part Number Hand 11-1701L/R Left/Right Material: Extruded Aluminum

Finish: Natural Unit: N/A Used By: Prevost



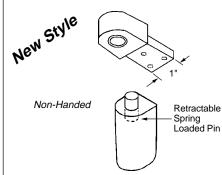
## **Bottom Offset Pivot Assembly**

Part Number Hand 11-1701L Left 11-1701R Right

Material: Die Cast Finish: Silver Painted

Unit: Set Bulk: 5 Sets

Used By: Prevost



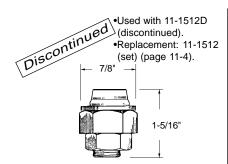
## **Top Offset Pivot Assembly**

Part Number 11-1700

Material: Die Cast Finish: Silver

Unit: Set Bulk: 5 Sets

Used By: Prevost



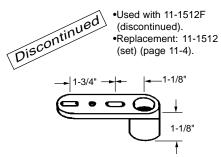
## Commercial Door Pivot -**Bottom Threshold Portion**

Part Number

## 11-1512F

Material: Steel Finish: Natural Unit: N/A

Used By: Zimmcor



## Commercial Door Pivot — **Bottom Door Portion**

Part Number

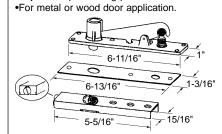
## 11-1512D

Material: Die Cast Finish: Natural Unit: N/A

Used By: Zimmcor

•Cover plate included.

•Adjustable pivot fixing plate.



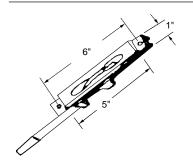
## Commercial Door Pivot -**Bottom Door & Floor Portion**

Part Number

## 11-1506

Material: Steel Finish: Plated

Unit: Set Bulk: 5 Sets Used By: Several Manufacturers

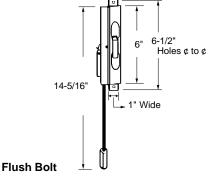


## Flush Bolt

Part Number Finish

11-1554 **Aluminum** 11-1554B **Bronze** 

Material: Die Cast/Steel Unit: Each Bulk: 5 Pcs. Used By: Commercial Aluminum

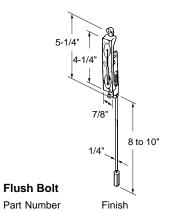


Part Number Finish

11-1504 **Aluminum** 11-1504B **Bronze** 

Material: Extruded Aluminum/Steel Unit: Each Bulk: 10 Pcs.

Used By: Zimmcor

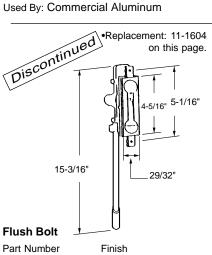


11-1604 **Aluminum** 

Material: Die Cast

Unit: Each Bulk: 15 Pcs. Used By: Several Manufacturers

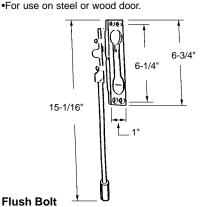
•Fits flush bolt 11-1604 on this page.



11-1800 **Satin Chrome** Material: Die Cast/Steel

Unit: N/A

Used By: Several Manufacturers



Part Number Finish

11-1801

**Satin Chrome** Material: Die Cast/Steel Unit: Each Bulk: 10 Pcs. Used By: Several Manufacturers

#### Flush Bolt Guide

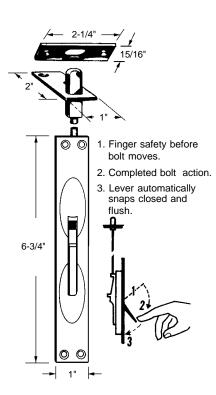
Part Number

11-1613

Material: Plastic

Unit: Each Bulk: 10 Pcs. Used By: Several Manufacturers

- •1" x 6-3/4" c/w 12" rod.
- •Spring action both directions (open-close).
- •Throw lever to within 40° angle of the face and it snaps to flush position automatically.



## Flush Bolt

Part Number Finish

11-1507 Satin Aluminum

Material: Extruded Aluminum
Unit: Each Bulk: 10 Pcs.
Used By: Several Manufacturers

•5/16" O.D. hollow tubing.



## **Grill Door Rod**

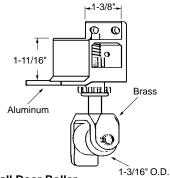
Part Number

## 11-1533 ROD

Material: Aluminum Stock Length: 10'

Unit: Foot Bulk: 30 Ft.

Used By: Dynamic



**Mall Door Roller** 

## Part Number

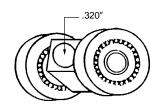
#### 11-1555

Housing: Aluminum

Wheel: Nylatron Ball Bearing
Unit: Each Bulk: 3 Pcs.
Used By: Commercial Aluminum

•Overall width of carriage: 1-1/64".

•¢ to ¢ of wheels running surface: 3/4".



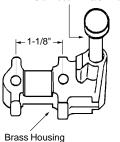
#### **Grill Door Roller**

Part Number Roller O.D.

Housing: Aluminum
Wheel: Nylon Ball Bearing
Unit: Each
Bulk: 5 Pcs.

Used By: Dynamic

Stainless Pin 3/8" Dia.



#### Top Guide Housing & Pin

Part Number

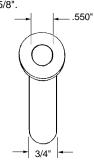
#### 11-1556

Material: Brass

Unit: Each Bulk: 3 Pcs. Used By: Commercial Aluminum

•Spring inside receptacle.

•Length: 2-5/8".



## **Grill Pin Receptacle**

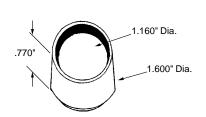
Part Number

## 11-1532

Material: Steel

Unit: Each Bulk: 5 Pcs.

Used By: Dynamic



## **Grill Door Cylinder Ring**

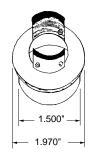
Part Number

## 11-2022A

Material: Aluminum Finish: Black Painted

Unit: Each Bulk: 5 Pcs.

Used By: Dynamic



## **Grill Door Cylinder Ring**

Part Number

## 11-2022

Material: Aluminum

Unit: Each Bulk: 5 Pcs.

Used By: Dynamic



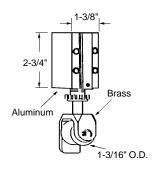
## **Grill Door Flush Bolt Release Knob**

Part Number

#### 11-1535

Material: Machined Metal Unit: Fach Bulk: 5 Pcs.

Used By: Dynamic



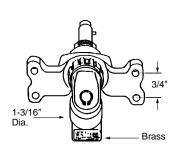
## Mall Door Roller — Outboard

Part Number

#### 11-1528

Housing: Aluminum/Brass Wheel: Nylatron Ball Bearing Unit: Each Bulk: 3 Pcs.

Used By: Kawneer



## Mall Door Roller — Inboard

Part Number

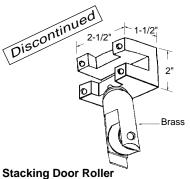
#### 11-1529

Housing: Die Cast

Wheel: Nylatron Ball Bearing Unit: Each Bulk: 3 Pcs.

Used By: Kawneer

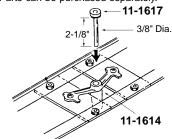
•Parts can be purchased separately.



Part Number

## 11-1526

Housing: Aluminum Wheel: Steel Unit: N/A Used By: Zimmcor



## Inboard Assembly

Part Number Description

11-1614 **Head Guide Housing** 11-1617 **Head Guide Pin** 

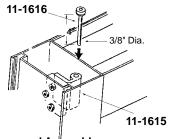
Housing: Die Cast

Pin: Steel

Unit: Each Bulk: 5 Pcs.

Used By: Kawneer

•Parts can be purchased separately.



## Recessed Assembly

Part Number Description

**Head Guide Housing** 11-1615 11-1616 **Head Guide Pin** 

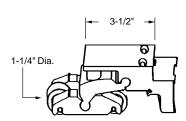
Housing: Die Cast

Pin: Steel

Unit: Each Bulk: 5 Pcs.

Used By: Kawneer

•Replacement wheel: 4-114 on page 4-8.



## **Multi-Track Mall Door Roller**

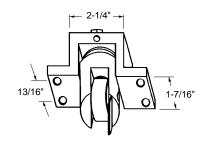
Part Number

#### 11-1527

Housing: Aluminum Wheel: Steel

Unit: Each Bulk: 3 Pcs.

Used By: Zimmcor



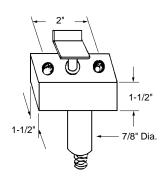
## **Brass Guide**

Part Number

#### 11-1525

Material: Aluminum/Brass Unit: Each Bulk: 3 Pcs.

Used By: Zimmcor



## **Swivel Leader**

Part Number

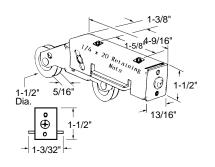
#### 11-1518

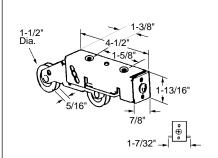
Material: Aluminum

Unit: Each Bulk: 3 Pcs.

Used By: Zimmcor







## **Sliding Glass Door Roller**

Part Number

## 11-141

Housing: Steel

Wheel: Steel Ball Bearing (2)
Unit: Each Bulk: 10 Pcs.
Used By: Several Manufacturers

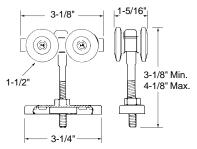
## **Sliding Glass Door Roller**

Part Number

## 11-128

Housing: Steel

Wheel: Steel Ball Bearing (2)
Unit: Each Bulk: 10 Pcs.
Used By: Several Manufacturers



## **Commercial Rollers**

Part Number

## 11-1751

Housing: Steel

Wheel: Nylon Ball Bearing (4)
Maximum Weight: 200 lbs.
Unit: Each Bulk: 5 Pcs.
Used By: Several Manufacturers

- •c/w machine and wood screws.
- •Grind corners to suit radius.
- •Non-removable pins available on request.
- •Six or eight mounting holes per hinge.
- •Purchased individually.

## **Ball Bearing Mortise Butt Hinges**

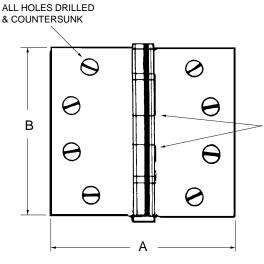
Part Number	Finish	Size (A x B)		
11-SN1810C	Satin Nickel	3-1/2"	X	3-1/2"
11-SN1810B	Satin Nickel	4"	X	4"
11-SN1810A	Satin Nickel	4"	X	4-1/2"
11-SN1810D	Satin Nickel	4-1/2"	X	4-1/2"
11-SN1810DNRP	Satin Nickel	4-1/2"	X	4-1/2"
(non-remova				

11-D1810B \* Duronodic 4" x 4" 11-D1810A \* Duronodic 4" x 4-1/2"

Material: Steel

Unit: Each Bulk: 15 Pcs. \*10 Pcs.

Used By: Several Manufacturers



BALL BEARINGS, PERMANENTLY LUBRICATED. NON-DETACHABLE TYPE, SOLID STAINLESS STEEL CASED.

- •Quick installation.
- •Instant adjustment.
- •Permanent lubrication.
- •Heavy duty service.
- •Security feature non-rising pin.
- •Complete universal kit.

## **Ball Bearing Surface Mount Hinges**

Part Number Finish

11-1813 Aluminum 11-1813B Bronze Anodized

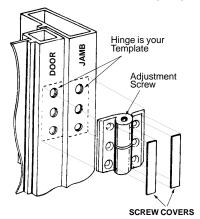
Material: Aluminum

Unit: Set Bulk: 5 Sets Used By: Several Manufacturers

## INSTALLATION INSTRUCTIONS

Special Note: Place top hinge with adjustment screw facing up. Place bottom hinge with adjustment screw facing down.

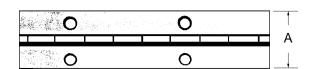
#### REMOVE OLD HINGE, SET PROPER CLEARANCE



#### Each Repair Kit Contains:

- •Two (2) ball bearing hinges.
- •Four (4) screw covers.
- •Two (2) shim plates.
- •One (1) Allen wrench.
- •Twelve (12) tamper-proof screws.
- •Complete instructions.

Refer to page 11-12 for continuous hinge retrofit alternative.



1-1/2"

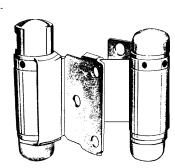
## Piano Hinge

Part Number "A" Measurement **11-2162 1-1/16"** 

11-2163 Material: Stainless Steel Stock Length: 6'

Unit: S/L Bulk: 5 S/L Used By: Several Manufacturers

- •For doors 1-1/8" to 1-1/2" thick.
- •2" high flange.
- •Other sizes available.



#### **Double Action Door Hinge**

Part Number

#### 11-5037

Material: Steel

Maximum Weight: 18 lbs. per Door Maximum Width: 18" per Door.

Colour: Black

Unit: Pair Bulk: 5 Pair Used By: Several Manufacturers

Jamb Jamb

Screws and Standard Butt Hinge Hole Spacing.

**Hinge Backing Plate** 

3/16" Thick Steel Backing Plate Drilled and Taped

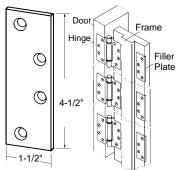
for Standard Machine

Part Number **11-1818** 

Material: Steel Finish: Plated Thickness: 3/16"

Unit: Each Bulk: 10 Pcs.
Used By: Several Manufacturers

 $\bullet$  To fill 4-1/2" x 4" and 4-1/2" x 4-1/2" cutouts where hinges have been removed.



#### **Butt Hinge Filler Plate**

Part Number Finish

11-1802WH White

11-1802ZI Zinc Plated

Material: Steel

Thickness: 9/64" (3.4mm)

Unit: Each Bulk: 20 Pcs. Used By: Several Manufacturers

## **CONTINUOUS GEARED HINGES**

•Continuous hinges are manufactured of extruded 3063-T6 aluminum alloy/ temper and consist of three interlocking extrusions in a pinless assembly. These hinges have been certified functional after testing per ANSI 15601 over 1,500,000 cycles with a standard duty, full mortise hinge and a 150 lbs. door. UL-Fire rating is 90 minutes.

## Other Features:

- •U.L. and U.L. Canada listed.
- •20% more aluminum at stress points.
- Anodized after milling and drilling.
- Concealed thrust bearings.
- •Templated fastener pattern.
- •Full door/frame height.
- No mortising.
- •No door sagging or binding.
- •Ideal for heavy doors.
- •Non-handed.
- •Installation instructions.

## **SECURITY • SAFETY**

- Continuous geared hinge creates a high degree of security for any opening or restricted area. The geared construction and full-length channel cap seal the common gap between the door and frame and provide security against prying.
- •Closing the common gap between the door and frame provides safety against pinched fingers for doors in public areas, particularly those areas where children are present.

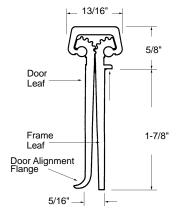
## **Full-Mortise Applications:**

- 1. New construction a) New door and frame.
- 2. Renovations a) New door and frame. b) New door with existing frame. c) Existing door with new frame.


\*The mortise hinge will cover the existing butt hinge preps.

## **Full-Surface Applications:**

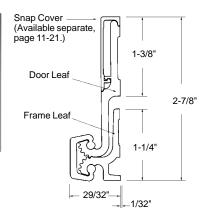
- 1. New construction a) New door and frame.
- 2. Renovations a) New door and frame. b) New door with existing frame. c) Existing door with new frame. d) Where door must swing completely out of the frame opening.
- 3. Retrofit a) Existing door and existing frame. b) New door and existing frame. c) Existing door with new frame. d) Where door must swing completely out of the frame opening.







STANDARD DUTY HINGE				
Size	Bearings	Weight		
83"	14	280 lbs.		
HEAVY DUTY HING	GE .			
Size	Bearings	Weight		
83"	27	540 lbs.		



## **Full Mortise Continuous Geared Hinge**

		•
Part Number	Finish	Duty
11-FM-AL	Aluminum	Standard
11-FM-AL-HD	Aluminum	Heavy
11-FM-DURO	Duronodic	Standard
11-FM-DURO-HD	Duronodic	Heavy

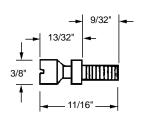
Material: Extruded Aluminum

Length: 83"

Unit: Each Bulk: 10 Pcs. Used By: Several Manufacturers

## **Full Surface Mount Continuous Geared Hinge**

i an carrace mea	iii ooiiiiiiaoao	ocarca riirige	
Part Number	Finish	Duty	Length
11-FS-AL	Aluminum	Standard	83"
11-FS-AL-95	Aluminum	Standard	95"
11-FS-AL-HD	Aluminum	Heavy	83"
11-FS-AL-HD-95	Aluminum	Heavy	95"
11-FS-DURO	Duronodic	Standard	83"
11-FS-DURO-95	Duronodic	Standard	95"
11-FS-DURO-HD	Duronodic	Heavy	83"
11-FS-DU-HD-95	Duronodic	Heavy	95"
Material: Extruded	Aluminum		
Unit: Each	Bulk: 10 Pcs.		
Used By: Several M	/lanufacturers		



#### Panic Bar Bolt — 1/4" N.C.

Part Number

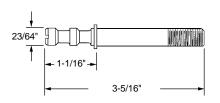
## 11-2116

Material: Steel

Unit: Each Bulk: 10 Pcs.

Used By: Jackson

•For push/pull combination.



## **Push/Pull Machine Bolt**

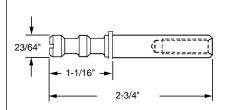
Part Number

## 11-2125

Material: Steel/Zinc Plated
Unit: Each Bulk: 20 Pcs.

Used By: Kawneer

•For back to back pulls.



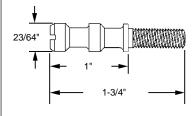
#### **Tandem Cone Mounting Stud**

Part Number

#### 11-2123

Material: Steel/Zinc Plated
Unit: Each Bulk: 20 Pcs.

Used By: Kawneer



#### **Tandem Cone Mounting Stud**

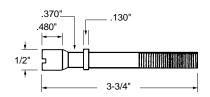
Part Number

## 11-2124

Material: Steel/Zinc Plated

Unit: Each Bulk: 20 Pcs.

Used By: Kawneer



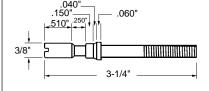
## Push/Pull Machine Bolt — 3/8" N.C.

Part Number

## 11-2100

Material: Zinc

Unit: Each Bulk: 5 Pcs. Used By: Several Manufacturers



## Push/Pull Machine Bolt — 5/16" N.C.

Part Number

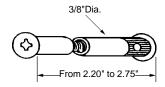
## 11-2101

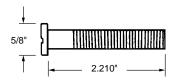
Material: Steel

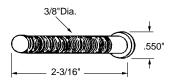
Unit: Each Bulk: 5 Pcs. Used By: Several Manufacturers



# VACUUM CUPS SECTION 1







#### Chicago Bolt — 1/4" N.F.

Part Number

#### 11-2103

Material: Aluminum

Unit: Each Bulk: 5 Pcs. Used By: Several Manufacturers

Push Bar Bolt — 3/8" N.C.

#### Part Number

#### 11-2104

Material: Aluminum

Unit: Each Bulk: 5 Pcs. Used By: Several Manufacturers

Push Bar Machine Screw — 3/8" N.F.

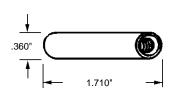
#### Part Number

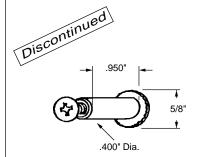
#### 11-2105

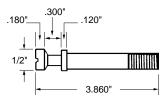
Material: Aluminum

Unit: Each Bulk: 10 Pcs. Used By: Several Manufacturers

•Threaded steel tube.







## Pull Through Bolt — 1/4" N.C.

Part Number

## 11-2106

Material: Steel

Unit: Each Bulk: 5 Pcs. Used By: Several Manufacturers

## Door Closer Through Bolt — 1/4" N.C.

Part Number

## 11-2107

Material: Steel

Unit: N/A

Used By: Several Manufacturers

## Push/Pull Machine Bolt — 3/8" N.F.

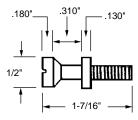
Part Number

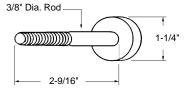
## 11-2108

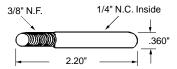
Material: Steel

Unit: Each Bulk: 10 Pcs. Used By: Several Manufacturers

•Chrome head with 2-1/8" dia. holes, 3/4" ¢ to ¢.







## Panic Bar Bolt — 1/4" N.C.

Part Number

#### 11-2109

Material: Steel

Unit: Each Bulk: 5 Pcs. Used By: Several Manufacturers

## Push Bar Bolt — 3/8" N.C.

Part Number

#### 11-2110

Material: Steel

Unit: Each Bulk: 5 Pcs. Used By: Several Manufacturers

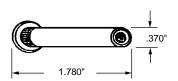
# Push/Pull Through Bolt — 3/8" N.F. x 1/4" N.C.

Part Number

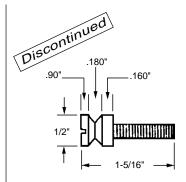
## 11-2111

Material: Steel

Unit: Each Bulk: 5 Pcs. Used By: Several Manufacturers



# 1.960"



## Door Closer Through Bolt — 1/4" N.C.

Part Number

#### 11-2112

Material: Aluminum

Bulk: 10 Pcs. Unit: Each Used By: Several Manufacturers

Closer Arm Bolt — 5/16" N.C.

Part Number

#### 11-2113

Material: Steel

Unit: Each Bulk: 10 Pcs. Used By: Several Manufacturers

Push Bar Bolt — 1/4" N.C.

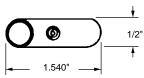
Part Number

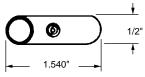
## 11-2114

Material: Steel

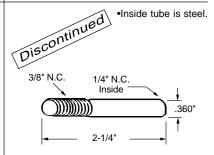
Unit: N/A

Used By: Several Manufacturers





## .320' .225" \_.140" 7/16" 2-7/8"



## Top Pivot Pin — Solid Bar

Part Number

## 11-2115

Material: Steel

Unit: Each Bulk: 10 Pcs. Used By: Several Manufacturers

## Push/Pull Machine Bolt — 3/8" N.F.

Part Number

## 11-2117

Material: Steel

Unit: Each Bulk: 10 Pcs. Used By: Several Manufacturers

Push/Pull Through Bolt — 3/8" N.C. x 1/4" N.C.

Part Number

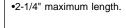
## 11-2120

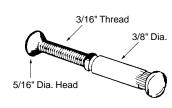
Material: Steel

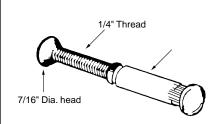
Unit: N/A

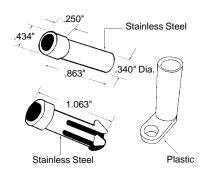
Used By: Several Manufacturers

•2-1/4" maximum length.









## **Sex Bolt for Panic Hardware**

Part Number

#### 11-2121

Material: Die Cast

Unit: Each Bulk: 10 Pcs. Used By: Several Manufacturers

## **Sex Bolt for Closer**

Part Number

#### 11-2122

Material: Die Cast

Unit: Each Bulk: 10 Pcs. Used By: Several Manufacturers

## #88 Axles for Panic Hardware

Part Number

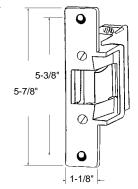
#### 11-5036

Material: Stainless Steel/Plastic Unit: Set Bulk: 5 Sets

Used By: Von Duprin

- •Fits most standard E-lock mounts.
- •Non-handed.
- •c/w mounting screws.
- •Tamper resistant.
- Superior electronics.
- •Intermittent Duty.

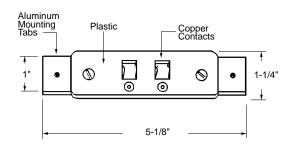
MADE IN **GERMANY** 



## **Electric Strike**

Part Number Volts AC Volts DC Duty 11-1611 8 - 24 8 - 16 Regular 11-1611A 16 - 24 16 - 24 Heavy Unit: Each Bulk: 3 Pcs.

Manufactured By: Peso

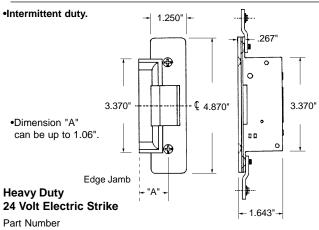


#### **Electric Door Connectors**

Part Number

11-1521

Unit: Each Bulk: 3 Pcs. Used By: Several Manufacturers

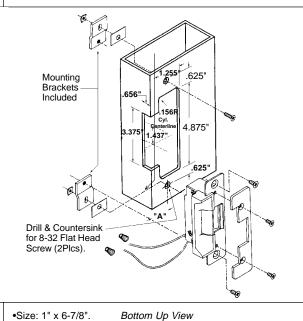


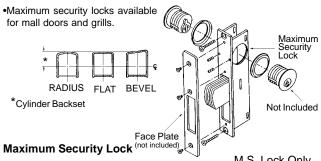
## 11-1552

Material: Steel

Unit: Each Bulk: 3 Pcs.

Used By: Adams-Rite





Part Number Cylinder Backset

11-2001A 7/8" 11-2001B 31/32" 11-2001C 1-1/8" 11-2001D 1-1/2"


Material: Steel

Unit: Each Bulk: 5 Pcs. Used By: Several Manufacturers



11-2003F 11-2004 M.S. Lock Only

\*How to measure cylinder backset see next page (centre).

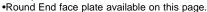


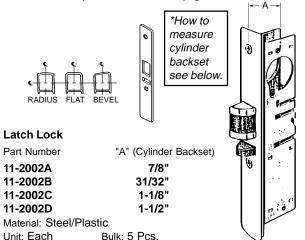
Material: Aluminum

\*Anodized Bronze Finish: Anodized Aluminum

Unit: Each Bulk: 10 Pcs. Used By: Several Manufacturers

•Face plate not included.





•Size: 1" x 6-7/8".

Bottom Up View
Flat
Radius
Radius
Left Bevel
Right Bevel

## M.S. Face Plates for M.S. Lock 11-2002 Series

Part Number Face Shape
11-2007F Flat
11-2008R Radius
11-2008W Radius wit

11-2008W Radius with Weatherstrip

11-2007L Left Bevel 11-2007R Right Bevel

Material: Aluminum

Finish: Anodized Aluminum
Unit: Each Bulk: 10 Pcs.
Used By: Several Manufacturers



Used By: Several Manufacturers

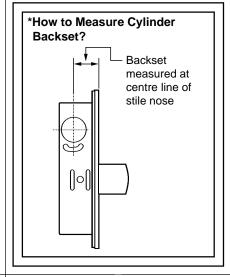
## **Sliding Door Hook Lock**

Part Number Cylinder Backset

11-1540 31/32"

Material: Steel

Unit: Each Bulk: 3 Pcs. Used By: Several Manufacturers



Maximum Security Lock & Latch

Mounting Bridge for Narrow Style

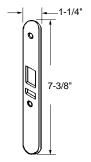
Doors

Part Number

11-2021

Material: Steel

Unit: Each Bulk: 20 Pcs. Used By: Several Manufacturers



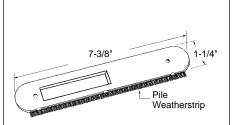
# Round End Face Plate for M.S. Lock 11-2002 Series

Part Number

#### 11-2010

Material: Aluminum

Finish: Anodized Aluminum
Unit: Each Bulk: 10 Pcs.
Used By: Several Manufacturers



## **Maximum Security Face Plate**

Part Number

#### 11-2005

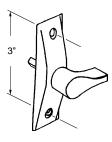
Material: Aluminum

Finish: Anodized Aluminum
Unit: Each Bulk: 10 Pcs.

Used By: Zimmcor

## •Short handle type.

•Cam available separate, 11-2015C.



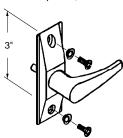
## Latch Lock Handle c/w Cam

Part Number

#### 11-2016

Material: Aluminum/Steel Finish: Anodized Aluminum/Silver Unit: Each Bulk: 5 Pcs. Used By: Several Manufacturers

- •Long handle type.
- •Cam available separate, 11-2015C.



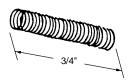
#### Latch Lock Handle c/w Cam

Part Number

## 11-2015

Material: Aluminum/Steel Finish: Anodized Aluminum/Silver Unit: Each Bulk: 10 Pcs. Used By: Several Manufacturers

•Replacement spring for paddle handle 11-2020 (on this page).



## **Paddle Handle Spring**

Part Number

#### 11-2020S

Material: Spring Steel Wire Thickness: .020" Overall Diameter: .155"

Unit: Each Bulk: 20 Pcs. Used By: Several Manufacturers

•Cam available separate, 11-2015C.



## Paddle Handle for Latch Lock c/w Cam

Part Number Hand

11-2020L Left

11-2020R Right

Material: Aluminum/Steel

Finish: Clear Anodized/Silver
Unit: Each Bulk: 10 Pcs.
Used By: Several Manufacturers

•Used with handles 11-2015 (this page), 11-2016 (page 6-17) and 11-2020L/R (this page).



#### **Cam Disk**

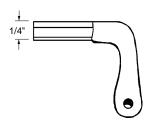
Part Number

#### 11-2015C

Material: Die Cast/Metal

Unit: Each Bulk: 10 Pcs. Used By: Several Manufacturers

•Used with vent lock 11-1324.



## **Commercial Vent Lock**

Part Number

## 11-1324

Material: Bronze Cast Finish: Silver

Unit: Each Bulk: 5 Pcs. Used By: Several Manufacturers

1-7/8"

## **Commercial Vent Lock Key**

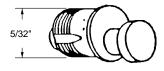
Part Number

## 11-1325

Material: Bronze Cast

Finish: Silver Unit: Each

Unit: Each Bulk: 5 Pcs. Used By: Several Manufacturers



## **Thumb Turn Cylinder**

Part Number Finish
11-2012B Bronze

Material: Brass

Unit: Each Bulk: 10 Pcs.

Used By: Viro



## **Thumb Turn Cylinder**

Part Number Finish

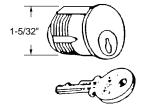
11-2012C Chrome

11-2012D Duronodic

Material: Die Cast/Aluminum

Unit: Each Bulk: 10 Pcs.

Used By: Several Manufacturers



## **Standard Commercial Door Cylinder**

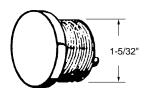
c/w 1 Key

Part Number Finish

11-2011 Satin Aluminum

Material: Brass

Unit: Each Bulk: 10 Pcs. Used By: Several Manufacturers



## **Blank Cylinder**

Part Number Finish 11-2013B **Brown** 11-2013C Chrome Material: Brass/Aluminum Bulk: 10 Pcs. Unit: Each

Used By: Several Manufacturers

- •Hole mounts 9" ¢ to ¢.
- •Direct attachment to the door is with concealed fasteners. The U pull handle projects 1-11/16" from the face of the door.
- •The push/pull is mounted back to back, on double acting entrances as both push and pull. It may be combined with other push bars for use as a pull on single acting entrances.

## **Push/Pull Handle**

Part Number Finish 11-1793B **Bronze** 11-1793LB **Light Bronze** Material: Extruded Aluminum Unit: Pair Bulk: 5 Pair

Used By: Kawneer

- •Die cast mounting brackets.
- •Grey vinyl cover prevents scratching.
- •Two rugged compression springs.
- •Approximately 30" in length.
- •Heavy duty.



## **Commercial Door Chain**

Part Number

## 11-1612A

Material: Die Cast/Steel Unit: Each

Bulk: 10 Pcs. Used By: Several Manufacturers



## Flush Thumb Turn To Operate **Locks or Latches**

Part Number Finish

Satin Aluminum 11-2019

1-1/2"

6-3/4"

\*44-5/16"

\*Typical dimension from bottom of door

to centre of upper fastener hole.

Material: Brass/Aluminum

Bulk: 10 Pcs. Unit: Fach Used By: Several Manufacturers



#### Plastic 1-1/8" 1-7/8" Pocket 0 Backing Plate 0 $\cap$ 2-5/8" 4-1/8' Nickel Finish 0 Striker Plate Kit 0 Part Number 11-1553

Used By: Several Manufacturers

Bulk: 15 Pcs.

•Mounting holes: 2" ¢ to ¢.

Strike

11-1551

Part Number

Material: Die Cast

Finish: Natural

Unit: Fach

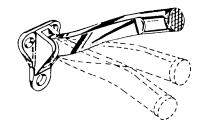
15/16"

Material: Extruded Aluminum

Finish: Nickel

Bulk: 5 Pcs. Unit: Each Used By: Several Manufacturers

- Extra bumper.
- ·Heavy duty.
- •c/w screws
- •3-1/2" drop.



## **Drop Down Door Holder**

Part Number Finish

11-1811 **Polished Chrome** 11-1811-BR **Brass** 

Material: Die Cast

Unit: Each Bulk: 10 Pcs. Used By: Several Manufacturers

•Arm: 3" •c/w screws.

•Flips up when not in use.



## **Drop Down Door Holder**

Part Number Finish

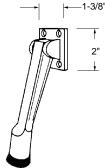
11-1816 **Chrome Plated** 

Material: Wrought Steel

Bulk: 15 Pcs. Unit: Each Used By: Several Manufacturers



•Heavy duty. •5" drop.

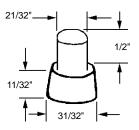


## **Door Stop**

Part Number Finish 11-1811B Silver Material: Die Cast

Unit: Each Bulk: 10 Pcs. Used By: Several Manufacturers

•Hole for recessed screw on bottom of rubber.



## **Drop Down Door Stop Replacement** Rubber

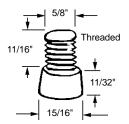
Part Number

11-1811C

Material: Rubber Colour: Grey

Bulk: 25 Pcs. Unit: Each Used By: Several Manufacturers

•Threaded.



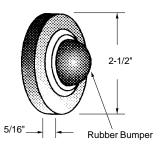
## **Drop Down Door Stop Replacement** Rubber

Part Number

11-1811D

Material: Rubber Colour: Black

Unit: Each Bulk: 25 Pcs. Used By: Several Manufacturers

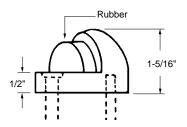


## **Door Stop**

Part Number Finish

11-1787 **Satin Chrome** 11-1787-B **Brass** 

Material: Die Cast/Steel Bulk: 10 Pcs. Unit: Each Used By: Several Manufacturers



**Brass** 

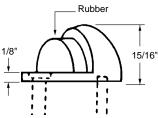
## **Dome Door Stop**

Part Number Finish 11-1812L Chrome

Material: Die Cast

11-1812L-B

Unit: Each Bulk: 10 Pcs. Used By: Several Manufacturers



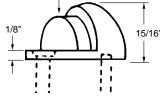
## **Dome Door Stop**

Part Number Finish 11-1812S Chrome

Material: Die Cast

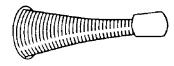
Bulk: 10 Pcs. Unit: Each Used By: Several Manufacturers

- Surface mounting.
- •2" projection.
- Non-handed.
- •Height: 3-1/4".
- •Diameter base: 2-3/4".





- •3" projection.
- •Non-handed.
- •Diameter base: 2-1/4".



## **Door Stop**

Part Number Finish 11-1815A **Bronze** 11-1815B Gold 11-1815C Silver

Material: Steel

Unit: Each Bulk: 25 Pcs. Used By: Several Manufacturers



## Floor Type Door Stop

Part Number

<del>11-1812</del> Chrome (Discontinued) 11-1812-BR **Brass** 

Material: Die Cast

Unit: Each Bulk: 10 Pcs. Used By: Several Manufacturers



## **Wall Type Door Stop**

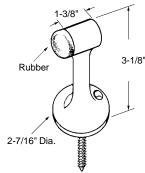
Part Number

<del>11-1817</del> **Chrome** (Discontinued) 11-1817-BZ **Bronze** 

Material: Die Cast

Unit: Each Bulk: 10 Pcs. Used By: Several Manufacturers

•c/w installation screws.



#### Floor Mounted Door Stop

Part Number

Finish

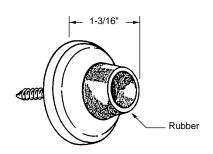
11-1791

**Bright Chrome** 

Material: Brass

Unit: Each Bulk: 10 Pcs. Used By: Several Manufacturers

•c/w installation screws.



## **Wall Type Door Stop**

Part Number

11-1790 **Bright Chrome** 

Material: Steel

Bulk: 20 Pcs. Unit: Each Used By: Several Manufacturers

•c/w installation screws and door hook.



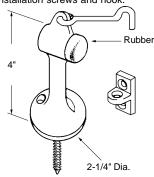
## Floor Mounted Door Stop

Part Number Finish

11-1704 **Bright Chrome** 

Material: Brass

Unit: Each Bulk: 5 Pcs. Used By: Several Manufacturers •c/w installation screws and hook



#### Floor Mounted Door Stop

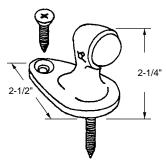
Part Number

11-1792 **Bright Chrome** 

Material: Brass

Unit: Each Bulk: 5 Pcs. Used By: Several Manufacturers

•c/w installation screws.



## Floor Mounted Door Stop

Part Number Finish

11-1788 **Bright Chrome** 

Material: Brass

Unit: Each Bulk: 5 Pcs. Used By: Several Manufacturers

•c/w installation screws and door hook.



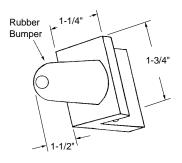
## **Door Mounted Door Stop**

Part Number Finish

11-1705 **Bright Chrome** 

Material: Brass

Unit: Each Bulk: 5 Pcs. Used By: Several Manufacturers



#### Mall Door Bumper

Part Number Finish

11-1534A

Material: Aluminum

Unit: Each Bulk: 5 Pcs. Used By: Several Manufacturers

•c/w installation screws and door hook (not

shown).



## Floor Mounted Door Stop

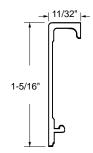
Part Number Finish

11-1789 **Bright Chrome** 

Material: Brass

Unit: Each Bulk: 5 Pcs. Used By: Several Manufacturers

•For complete hinge see page 11-12.



## **Replacement Snap Cover for Full Surface Mount Hinge**

Part Number Finish

11-FS-CAP-AL **Aluminum** 11-FS-CAP-DU Duronodic

Material: Extruded Aluminum Unit: Each Bulk: 10 Pcs. Used By: Several Manufacturers



## Door Stop Clip

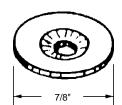
Part Number

#### 11-2152

Material: Spring Steel

Unit: Each Bulk: 50 Pcs.

Used By: Commercial Aluminum



## **Door Stop Clip**

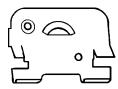
Part Number

## 11-1606

Material: Aluminum

Unit: Each Bulk: 50 Pcs.

Used By: Kawneer



## **Core Clip**

Part Number

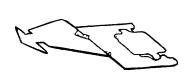
## 11-1758

Material: Steel

Unit: Each Bulk: 100 Pcs.

Used By: Kawneer

•Drill 1/4" diameter hole.



## **Core Tool**

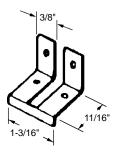
Part Number

## 11-1760

Material: Steel

Unit: Each Bulk: 5 Pcs.

Used By: Kawneer



## **Core Mullion Clip**

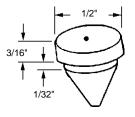
Part Number

## 11-1759

Material: Steel

Unit: Each Bulk: 25 Pcs.

Used By: Kawneer



## **Door Mutes**

Part Number

## 11-1522

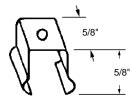
Material: Rubber

Colour: Grey

Unit: Each Bulk: 100 Pcs.

Used By: Several Manufacturers

•c/w 3 shims and screws.



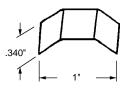
## **Concealed Fastener**

Part Number

## 11-2118

Material: Spring Steel

Unit: Each Bulk: 20 Pcs. Used By: Several Manufacturers



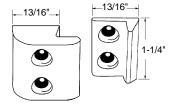
## **Glazing Spacer**

Part Number

## 11-2119

Material: Spring Steel

Unit: Each Bulk: 20 Pcs. Used By: Several Manufacturers



## Panic Hardware Stabilizer Strike

Part Number Finish

#### 11-1620

Material: Die Cast

Unit: Each Bulk: 15 Pcs.

Used By: Jackson

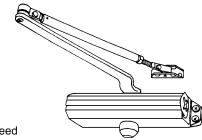


#### Features:

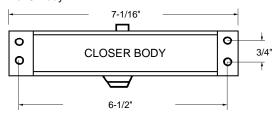
- •Dependable Trouble-Free Operation
- Streamline Design for Narrow Stiles
- Simple Installation
- •Non-Handed for Right or Left Hand Doors
- •Replaces Most Popular Brands
- •Full Rack & Pinion Design; Cast Aluminum Case (UL and ULC listed)
- •Full Five Year Factory Warranty

## COMMERCIAL DOOR CLOSERS

Light to Moderate Interior Application



#### No. 3 Body



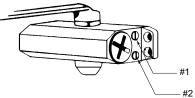
#### **Technical Details**

- •Interior or in-swinging exterior doors.
- •One compact body size with 2-1/2 inch projection.
- •Opening range of 115° to 180° depending on applications, trim conditions, and other installation particulars.

•Universal application non-handed for standard or top-jamb

- •Two separate, temperature-compensating, non-critical adjustment valves to control sweep and latch speeds under extreme temperature conditions.
- •Cast aluminum body and corrosion-resistant, zinc-plated steel arm assembly.

Separate Latch & Speed Adjustment Screws



- •Hardened rack and pinion mechanism combined with a high-compression steel spring to give smooth, trouble-free operation.
- •Standard arm and template for regular and top jamb installation.
- •Optional parallel arm bracket (specify).
- •Fasteners for wood, aluminum, or hollow metal door applications.
- •Sex nuts with machine screws available. Specify SN7 for 1-3/4" doors or SN8 for 1-3/8" doors.

## **Commercial Door Closer**

Part Number Finish
11-TS77A Aluminum
11-TS77G Gold

Unit: Each Bulk: 20 Pcs.

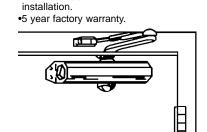
Manufactured By: Dorma

## Cross Reference Chart TS77 Series

FUNCTION	DORMA	NORTON	YALE	INTERNATIONAL	TAYMOR	SARGENT
STANDARD	TS77	9200	2200	500	500	1100 SD
TOP JAMB	TS77	9200	2200	500	500	1100 SD
PARALLEL	TS77 PA	9200	2200	500-P	500P	100 SD

Based on information obtained from trade sources, it is our judgement these products are most similar. Exact equivalency is not guaranteed.

## Economy model.Two separate valves with adjustable closing and latching speed.



#### **Commercial Door Closer**

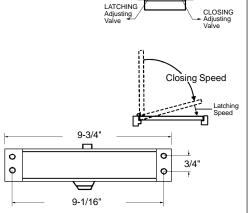
Part Number Finish

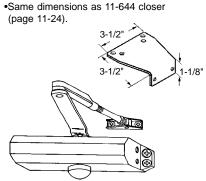
11-504-AL Aluminum

11-504-DU Duronodic

Unit: Each Bulk: 10 Pcs.

Manufactured For: All Glass Parts Inc.





## Commercial Door Closer c/w Parallel Arm Bracket

Part Number Finish

11-645BC-PA-AL Aluminum

Unit: Each Bulk: 10 Pcs.

Manufactured By: Dorma

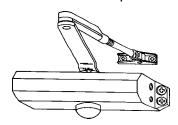


#### Features:

- •The Standard Mount for Most Applications
- •No Hole Drilling, Standard 9-1/16" Mounting Holes Replaces 90% Surface Mount Closers
- •Dependable Trouble-Free Operation
- Streamline for Narrow Stiles
- Simple Installation
- •Non-Handed for Right or Left Hand Doors
- •Replaces Most Popular Brands
- •All Closers Have Latch, Sweep and Back Check Adjustments
- Standard Finishes are Aluminum and Duronodic

## COMMERCIAL DOOR CLOSERS

Apartments - Schools - Hospitals - Offices



SUITABLE FOR UP TO 4' EXTERIOR DOOR

## •Full 25 Year Factory Warranty

#### **Technical Details 644**

- •One compact body size with 2-7/8" projection.
- •Highly efficient hardened steel rack and pinion mechanism together with a virtually unbreakable compression spring, all totally immersed in hydraulic fluid to give smooth trouble free operation.
- •Three non-critical valves, one to control the sweep speed approximately 180-10°, one to control the latch speed approximately 10-0°, and, one back check valve to prevent uncontrolled opening of the door from approximately 60°.
- •The three adjusting valves (sweep, latch and back check) have built in thermostatic properties which together with the high quality hydraulic fluid give constant closing speeds even under extreme temperature changes.
- •A quality, precision machined aluminum body and zinc plated arm assembly assure resistance to corrosion.

## Commercial Door Closer

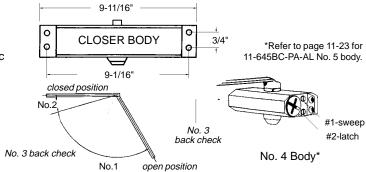
Part Number Finish
11-644BC-AL Aluminum
11-644BC-D Duronodic

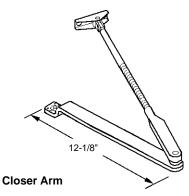
Unit: Each Bulk: 10 Pcs.

Manufactured By: Dorma

All parts are finished with a two coat paint system to give the closer a superb appearance.

- •Installations for door opening up to 180°, except for top jamb application where reveal depths exceed 4". The closer is fully reversible left or right hand without adjustment.
- •A large variety of accessories guarantee trouble free installation even for the most difficult applications.
- •Twenty-five year warranty.
- •U.L. and U.L.C. listed.
- •Non-hold open closers are fire rated.





Part Number Finish

11-644ARM-AL Aluminum 11-644ARM-DU Duronodic

Material: Steel

Unit: Each Bulk: 10 Pcs.

Manufactured By: Dorma

•For 11-644BC closers.



#### **Friction Hold Open Arm**

Part Number Finish
11-C691-AL Alumi

11-C691-AL Aluminum 11-C691-DU Duronodic

Material: Steel

Unit: Each Bulk: 5 Pcs.

Manufactured By: Dorma

CLOSER
ACCESSORIES
ON FOLLOWING
PAGES.

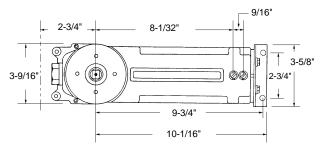


## Invisible Door Control...Dependable and Easy to Install

- •The RTS 88 is designed to give lasting, dependable service where surface-applied units and other types of closers are not suitable, or would interfere with the architectural design. It can be easily installed in wood, aluminum or hollow metal doors and frames, for singleand double-acting doors.
- The RTS 88 Series overhead concealed door closer has a compact body size which fits into a 1-3/4" x 4" header for aluminum frames and is also easily adaptable to wood and hollow metal frame configurations.
- •Openings fitted with the RTS 88 are capable of 90° or 105° maximum door swing, trim conditions permitting. Sweep and latch closing speeds are controlled by two non-critical temperature compensating adjustment valves to insure constant closing speeds even under the most extreme temperature conditions. A built-in pressure relief valve protects the closer from abuse due to forced closing. A positive stop at 90° or 105°, depending on model selected, combined with a mechanical backcheck, hinder the forceful or abusive opening of the door and help protect door, frame, and adjoining structure.

## COMMERCIAL DOOR CLOSERS

Overhead Concealed Door Closers



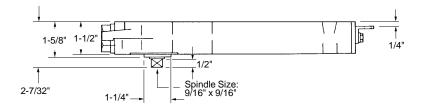
## •Full 10 Year Factory Warranty

- •The RTS 88 is capable of accommodating doors weighing up to a maximum of 250 pounds. The closer can handle exterior doors up to a maximum 3'6" width and interior doors up to a maximum 4' width.
- •The RTS 88 is suited for easy retrofit of Jackson, Rixson and similar style closers.

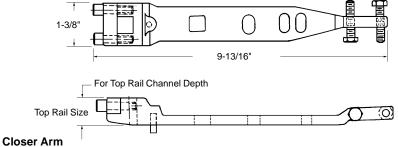
#### **Commercial Door Closer**

Part Number Opening/Operation 11-RTS 88 A 105° Hold Open 11-RTS 88 B 90° Hold Open 11-RTS 88 C 105° Non-Hold Open 11-RTS 88 D 90° Non-Hold Open Unit: Each Bulk: 5 Pcs.

Manufactured By: Dorma



•End load closer arm for 11-RTS 88 closer.



## for Centre Hung Door End Mount

Part Number Top Rail Size 11-1570A 1" 11-1570B 7/8" 11-1570C 3/4" 5/8" 11-1570D Bulk: 5 Pcs. Unit: Each Manufactured By: Dorma

CLOSER **ACCESSORIES** ON FOLLOWING PAGES.

## 11-26



## Barrier Free Solution



#### The Problem:

How to provide barrier-free accessibility, but reliably close and latch the door.

- •Winds/drafts
- •Heating/air conditioning
- •Latch bolts/flush bolts
- Exit devices
- Weatherstripping

These conditions can make doors difficult to close and latch.

Closers with reduced spring power can meet barrier-free codes but often lack the power to overcome "real world" conditions, particularly on labelled fire doors.

This problem presents an avenue for commercial door service companies to provide important additional services to their customers, adding value and income.

But, what product fills this void?

ED800 accessories on page 11-30.



# The Solution: DORMA'S ED800 Low Energy Operator Features:

- •Complies with ADA and ANSI A117.1.
- •Field adjustable from 5 lbs. to 11 lbs. closing force.
- •Low energy or power assist opening cycle (select at installation).
- •Low energy power-opens the door but can be stopped with a force of 15 lbs. or less
- •Power assist reduces the force required to push the door open. Adjustable from approximately 1.5 lbs. to 5.0 lbs.
- •Controls doors from 36"/100 lbs. to 48"/200 lbs.
- •Quick uncomplicated one person installation.
- •Non-handed.
- •Suitable for new or retrofit installations.
- Interfaces with electric strikes, exit devices with electric latch retractions and other access control system components.
- Ideal for entrance doors, bathroom doors, labelled fire doors, nursing homes, hospitals, schools, colleges, apartments, malls, public buildings and many other applications.

Other finishes available on request.

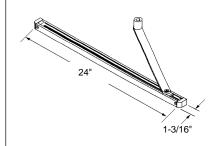
## **Commercial Door Closer**

Part Number

## 11-ED800

Finish: Clear Anodized
Unit: Each Bulk: N/A
Manufactured By: Dorma

•For use with 11-ED800 closer.



## **Pull Type Slide Track Arm**

Part Number

## 11-ED-T

Unit: Each Bulk: N/A Manufactured By: Dorma

•For use with 11-ED800 closer.

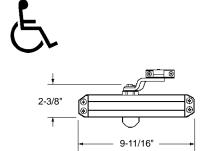


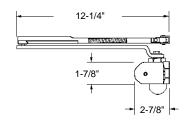
## **Push Type Regular Arm**

Part Number

#### 11-C886

Unit: Each Bulk: N/A Manufactured By: Dorma





## ${\bf Commercial\ Door\ Closer-Delay\ Closing\ Action\ for\ Barrier\ Free\ Doors}$

Part Number

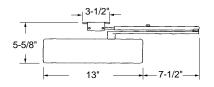
#### 11-641

Finish: Aluminum

Unit: Each Bulk: 10 Manufactured By: Dorma

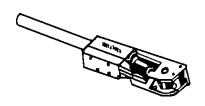


•Replaces LCN4040 closer.





•Replaces old Kawneer Husky closer.



#### **Commercial Door Closer**

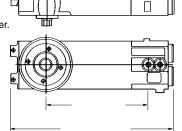
Part Number Finish

11-8901PA-AL Aluminum

11-8901PA-DU Duronodic
Unit: Each Bulk: 10 Pcs.

Manufactured By: Dorma

- ·Closer body only.
- Non-handed
- •Fits into a standard
- 1-3/4" x 4" aluminum header.
- •Adjustable closing and latching speeds.



## **Concealed Commercial Door Closer**

Part Number Opening/Operation

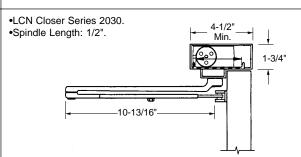
11-20-330A 90° Hold Open 11-20-330B 90° Non-Hold Open 11-20-330C 105° Hold Open 11-20-330D 105° Non-Hold Open

Unit: Each Bulk: 5 Pcs. Manufactured By: Jackson

**Concealed Overhead Closer** 

Part Number Opening

11-1820 90° Hold Open
Unit: Each Bulk: 5 Pcs.
Manufactured For: All Glass Parts Inc.



#### Commercial Overhead Concealed Door Closer with Standard Arm

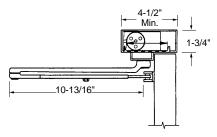
Part Number Hand
11-2035L Left
11-2035R Right

Finish: Aluminum

Unit: Each Bulk: 5 Pcs.

Manufactured By: LCN

- •LCN Closer Series 5030.
- •Spindle Length: 1-1/4".



# Commercial Overhead Concealed Door Closer with Standard Arm

Part Number Hand 11-5035L Left 11-5035R Right

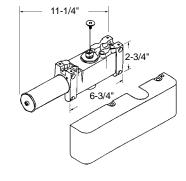
Finish: Aluminum

Unit: Each Bulk: 5 Pcs.

Manufactured By: LCN

- •Replaces LCN Model 4041.
- •Slim-line design with plastic cover.
- •Non-handed rack & pinion design.
- •High quality cast aluminum alloy body.
- Independent control adjustments for sweep and latch speed as well as backcheck positioning.
- •Non-critical thermostatic valves provide
- year-round adjustment-free operation.

  •Hydraulic fluid resists gumming and freezing
- even under extreme temperatures.Parallel arm bracket included.
- •10 Year Warranty.
- •U.L. listed.



#### **Commercial Door Closer**

Part Number Finish

11-4041-AL Aluminum

11-4041-DU Duronodic

Unit: Each Bulk: 5 Pcs.

Manufactured For: All Glass Parts Inc.

## Hold Open Arm for 11-4041 Closer

Part Number Finish

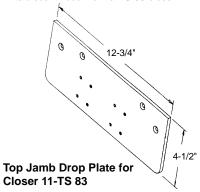
11-4041-HO-AL Aluminum

11-4041-HO-DU Duronodic

Unit: Each Bulk: 5 Pcs.

Manufactured For: All Glass Parts Inc.

•Fits discontinued Dorma TS 83 closer.

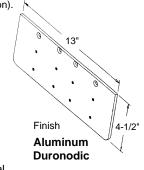


Part Number Finish

11-TS 83 DP-AL Aluminum
11-TS 83 DP-DU Duronodic
Unit: Each Bulk: 5 Pcs.

Manufactured By: Dorma

•For parallel arm installation of 11-8901PA closer when top door rail is less than 5-3/4" for non-hold open and plunger hold open. When top door rail is less than 6" for friction and fusible link applications (assuming 5/8" stop dimension).



**11-8960-DU** Material: Metal

**Drop Plate** 

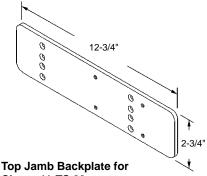
Part Number

11-8960-AL

Unit: Each Bulk: 10 Pcs.

Manufactured By: Dorma

•Fits discontinued Dorma TS 83 closer.



Finish

Closer 11-TS 83

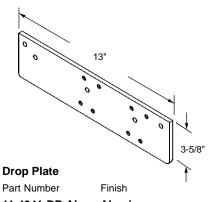
11-TS 83TJ-DU Duronodic

Unit: Each Bulk: 5 Pcs.

Manufactured By: Dorma

Part Number

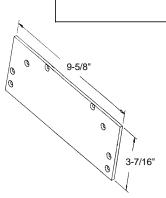
•Used with closer 11-4041 on page 11-27.



11-4041-DP-AL Aluminum

Material: Metal

Unit: Each Bulk: 10 Pcs.
Manufactured For: All Glass Parts Inc.



**Drop Plate for Dorma 644 Closer** 

Part Number Finish

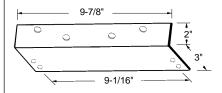
11-644DP-AL Aluminum 11-644DP-DU Duronodic

Material: Metal

Unit: Each Bulk: 5 Pcs.

Manufactured By: Dorma

•Fits all 9-1/16" ¢ to ¢ closer mounts.



## **Closer Angle Bracket**

Part Number Finish

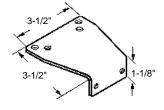
11-644CA-AL Aluminum

11-644CA-DU Duronodic

Material: Metal

Unit: Each Bulk: 5 Pcs.

Manufactured By: Dorma



## Parallel Arm Bracket for Dorma 644 Closer

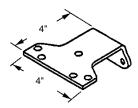
Part Number Finish

11-644BT-AL Aluminum 11-644BT-DU Duronodic

Material: Metal

Unit: Each Bulk: 5 Pcs.

Manufactured By: Dorma



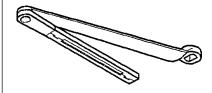
# Parallel Arm Bracket for 4040 Series LCN Closers

Part Number **11-1795** 

Material: Steel

Unit: Each Bulk: 5 Pcs.

Manufactured By: LCN



## **Regular Closer Arm**

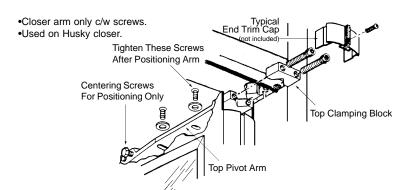
Part Number

11-1794

Material: Steel Cast

Unit: Each Bulk: 5 Pcs.

Manufactured By: LCN



## **Closer Arm for Centre Hung Door End Mount**

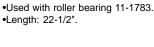
Part Number

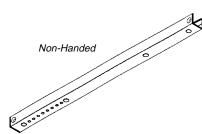
#### 11-1519

Material: Steel

Unit: Each Bulk: 5 Pcs. Manufactured By: Kawneer

•Used with top door track 11-1784.





## **Top Door Track for Closer Bearing**

Part Number

## 11-1784

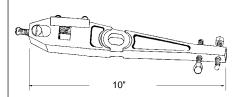
Material: Aluminum

Unit: Each Bulk: 5 Pcs.

Manufactured By: LCN

•Side mount type.

•Accommodates spindle size 9/16" x 9/16".



#### **Closer Arm for Centre Hung Door**

Part Number Finish 11-1520 **Aluminum** 

Material: Die Cast

Unit: Each Bulk: 5 Pcs. Manufactured For: All Glass Parts Inc.

# Parallel Arm for **Dorma Closer TS77A**

Part Number Finish 11-TS77A-PA **Aluminum** 

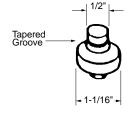
Material: Steel

Unit: Each Bulk: 10 Pcs.

Manufactured By: Dorma

•7/16" N.C.

1-3/8'



#### **Closer Arm Roller Bearing**

Part Number

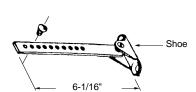
## 11-1783

Material: Steel

Unit: Each Bulk: 5 Pcs.

Manufactured By: LCN





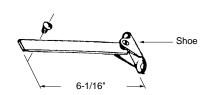
## **Rod & Shoe for Closer Arm**

Part Number

11-1785

Unit: N/A

Manufactured By: LCN



## **Rod & Shoe for Closer Arm**

Part Number

11-1785A

Material: Steel

Unit: Each Bulk: 5 Pcs.

Manufactured By: LCN



## **Pivot Cup for LCN Closer Shoe**

Part Number

11-1786

Material: Brass

Unit: Each Bulk: 20 Pcs.

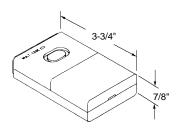
Manufactured By: LCN



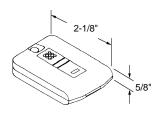
•For use with 11-ED800 closer (page 11-26).



•For use with 11-ED800 closer (page 11-26).



•For use with 11-ED800 closer (page 11-26).



Frame Switch

Part Number 11-800FS-1

Unit: Each Bulk: N/A Manufactured By: Dorma

**Hand Held Transmitter** 

Part Number

11-800HH/RFT-1

Bulk: N/A Unit: Each Manufactured By: Dorma

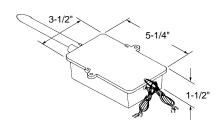
**Key Chain Transmitter** 

Part Number

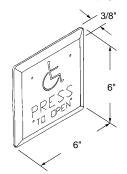
11-800KC/RFT-1

Unit: Each Bulk: N/A Manufactured By: Dorma

•For use with 11-ED800 closer (page 11-26).



•For use with 11-ED800 closer (page 11-26).



1-3/8

•For use with 11-ED800 closer (page 11-26).

6-3/16"

6-3/16"



Part Number

11-800WS/RFT-1

Unit: Each Bulk: N/A Manufactured By: Dorma

## **Radio Frequency Receiver**

Part Number

## 11-800RFR-12

Unit: Each Bulk: N/A Manufactured By: Dorma

**Hard-Wired Wall Switch** Part Number

#### 11-800WS-1

Unit: Each Bulk: N/A Manufactured By: Dorma

•Easy to install.

•Telescoping housing.

•Self-closing inside and outside anodized aluminum flaps.

•Choice of flap finishes.

•Soft rubber weather seal for outside trim.

•Insulation gaskets in all critical areas.

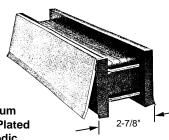
•Solid brass fasteners.

•Fully enclosed tough plastic housing (black).

•Face Size: 11-3/4" x 2-7/8".

•Cut-out: 11-1/8" x 2".

•Door thickness: 1-3/4".



## **Mail Slot**

Part Number Finish 11-1809AL Aluminum

11-1809BP **Brass Plated** 11-1809DU Duronodic

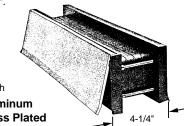
Material: Anodized Aluminum/Plastic Unit: Each Bulk: 5 Pcs. Used By: Several Manufacturers

- Easy to install.
- •Telescoping housing.
- •Self-closing inside and outside anodized aluminum flaps.
- Choice of flap finishes.
- •Soft rubber weather seal for outside trim.
- •Insulation gaskets in all critical areas.
- •Solid brass fasteners.
- •Fully enclosed tough plastic housing (black).

•Face Size: 10-1/4" x 2-7/8".

•Cut-out: 8-3/4" x 2".

•Door thickness: 5/8" - 3".



## **Mail Slot**

Part Number Finish 11-1810AL **Aluminum** 11-1810BP **Brass Plated** 11-1810DU **Duronodic** 

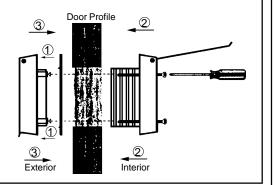
Material: Anodized Aluminum/Plastic

Unit: Each Bulk: 5 Pcs. Used By: Several Manufacturers


## INSTALLATION INSTRUCTIONS FOR 11-1809 AND 11-1810 MAIL SLOTS

- •Make cut-out using template on back of packaging.
- •Place the rubber seal over the mold of the outside trim ①.
- Both rubber edges should fit snugly into the mold channels.
- •Insert the interior trim first ②, then fit together with exterior trim ③, and fasten

with screws provided.



- •Fits standard tempered door plate cut-outs.
- •Excellent Quality.



#### **Mail Slot**

Part Number Finish

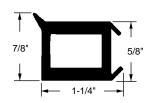
11-1814 Aluminum 11-1814B Duronodic

Material: Aluminum

Unit: Each Bulk: 10 Pcs. Used By: Several Manufacturers

•Fits Series 6400 curtain wall.

•Length: 1-3/8".



## **Corner Plug**

Part Number

## 11-1703

Material: Rubber

Unit: Each Bulk: 50 Pcs. Used By: Commercial Aluminum



Bulk: 5 Pcs.

•For mail slots 11-1809AL/BP/ DU. •For doors thicknesses of 1-3/4" to 4-1/4".

**Mail Slot Extension Sleeve** 

Used By: Several Manufacturers

•Carefully cut to size with a fine-point saw.

•Screws included.

## **Thresholds**

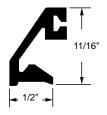
Part Number
11-1809EXT
Material: Plastic
Colour: Black

Unit: Each

Part Number	Width
11-2144	4"
11-2145	5"
11-2146	6"
11-2147	7"
11-2148	8"
Material: Aluminum	

Stock Length: 12'

Unit: Foot Bulk: 36 Ft. Used By: Several Manufacturers



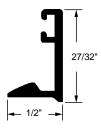
## **Bevelled Door Stop**

Part Number Finish

11-2150B Med. Bronze Anodized 11-2150C Clear Anodized

Material: Aluminum Stock Length: 19' 6"

Unit: Foot Bulk: 58 Ft. Used By: Commercial Aluminum



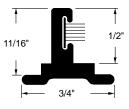
## **Sealed Unit Door Stop**

Part Number Finish

11-2151B Med. Bronze Anodized 11-2151C Clear Anodized

Material: Aluminum Stock Length: 19' 6"

Unit: Foot Bulk: 58 Ft. Used By: Commercial Aluminum



## Weatherstrip Pocket Filler for 2" Door

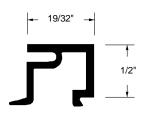
Part Number Finish

11-2133B Med. Bronze Anodized 11-2133C Clear Anodized

Material: Aluminum Stock Length: 22'

Unit: Foot Bulk: 66 Ft.

Used By: Kawneer



#### **Door Stop**

Part Number Finish

11-2127B Med. Bronze Anodized 11-2127C Clear Anodized

Material: Aluminum Stock Length: 22'

Unit: Foot Bulk: 66 Ft.

Used By: Zimmcor



#### **Door Stop**

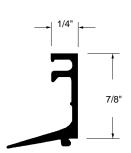
Part Number Finish

11-2128B Med. Bronze Anodized 11-2128C Clear Anodized

Material: Aluminum Stock Length: 22'

Unit: Foot Bulk: 66 Ft.

Used By: Zimmcor



#### **Door Stop**

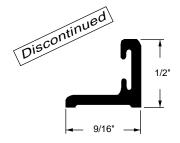
Part Number Finish

11-2129B Med. Bronze Anodized Clear Anodized

Material: Aluminum Stock Length: 22'

Unit: Foot Bulk: 66 Ft.

Used By: Zimmcor



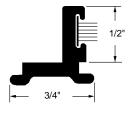
## **Door Weatherstrip Holder**

Part Number Finish

11-2131B Med. Bronze Anodized 11-2131C Clear Anodized

Material: Aluminum Stock Length: 22' Unit: N/A

Used By: Zimmcor



# Weatherstrip Pocket Filler for 1-3/4" Door

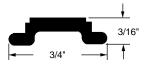
Part Number Finish

11-2132B Med. Bronze Anodized 11-2132C Clear Anodized

Material: Aluminum Stock Length: 22'

Unit: Foot Bulk: 66 Ft.

Used By: Zimmcor



## **Pocket Filler**

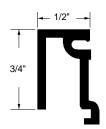
Part Number Finish

11-2134B Med. Bronze Anodized 11-2134C Clear Anodized

Material: Aluminum Stock Length: 22'

Unit: Foot Bulk: 66 Ft.

Used By: Zimmcor



## **Transom Stop**

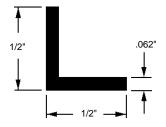
Part Number Finish

11-2135B Med. Bronze Anodized 11-2135C Clear Anodized

Material: Aluminum Stock Length: 22'

Unit: Foot Bulk: 66 Ft.

Used By: Zimmcor



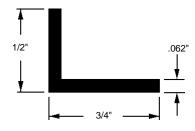
## L Angle

Part Number Finish

11-2136B Med. Bronze Anodized 11-2136C Clear Anodized

Material: Aluminum Stock Length: 22'

Unit: Foot Bulk: 66 Ft. Used By: Several Manufacturers



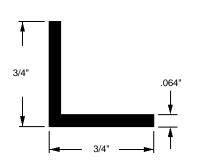
## L Angle

Part Number Finish

11-2137B Med. Bronze Anodized 11-2137C Clear Anodized

Material: Aluminum Stock Length: 22'

Unit: Foot Bulk: 66 Ft. Used By: Several Manufacturers



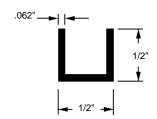
## L Angle

Part Number Finish

11-2138B Med. Bronze Anodized 11-2138C Clear Anodized

Material: Aluminum Stock Length: 22'

Unit: Foot Bulk: 66 Ft. Used By: Several Manufacturers



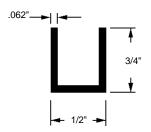
#### **U** Channel

Part Number Finis

11-2158B Med. Bronze Anodized 11-2158C Clear Anodized

Material: Aluminum Stock Length: 22'

Unit: Foot Bulk: 66 Ft. Used By: Several Manufacturers



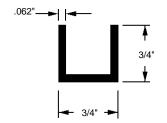
#### **U** Channel

Part Number Finish

11-2159B Med. Bronze Anodized 11-2159C Clear Anodized

Material: Aluminum Stock Length: 22'

Unit: Foot Bulk: 66 Ft. Used By: Several Manufacturers



## **U** Channel

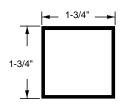
Part Number Finish

11-2160B Med. Bronze Anodized 11-2160C Clear Anodized

11-2160M Mill

Material: Aluminum Stock Length: 22'

Unit: Foot Bulk: 66 Ft. Used By: Several Manufacturers



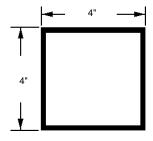
## **Box Tubing**

Part Number Finish

11-2156B Med. Bronze Anodized 11-2156C Clear Anodized

Material: Aluminum Stock Length: 22'

Unit: Foot Bulk: 22 Ft. Used By: Several Manufacturers



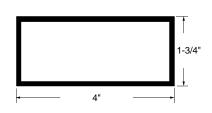
## **Box Tubing**

Part Number Finish

11-2157B Med. Bronze Anodized 11-2157C Clear Anodized

Material: Aluminum Stock Length: 22'

Unit: Foot Bulk: 22 Ft. Used By: Several Manufacturers



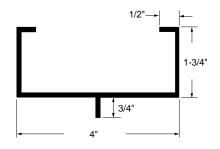
## Closed Back Tube

Part Number Finish

11-2161B Med. Bronze Anodized 11-2161C Clear Anodized

Material: Aluminum Stock Length: 22'

Unit: Foot Bulk: 22 Ft.
Used By: Several Manufacturers



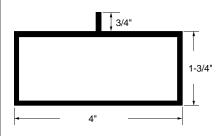
## Open Back Fin Tube

Part Number Finish

11-2153B Med. Bronze Anodized 11-2153C Clear Anodized

Material: Aluminum Stock Length: 22'

Unit: Foot Bulk: 22 Ft. Used By: Several Manufacturers



## **Closed Back Fin Tube**

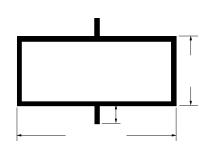
Part Number Finish

11-2154B Med. Bronze Anodized 11-2154C Clear Anodized

Material: Aluminum Stock Length: 22'

Unit: Foot Bulk: 22 Ft. Used By: Several Manufacturers





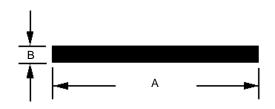
#### **Double Fin Tube**

Part Number Finish

11-2155B Med. Bronze Anodized Clear Anodized

Material: Aluminum Stock Length: 22'

Unit: Foot Bulk: 22 Ft. Used By: Several Manufacturers

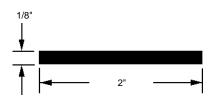


#### Flat Bar

Part Number	Finish	Α	Х	В
11-2141B	Med. Bronze Anodized	3/16"		1'
11-2141C	Clear Anodized	3/16"		1'
11-2142M	Mill	1/4"		1-1/2
11-2143B	Med. Bronze Anodized	3/16"		2'
11-2143C	Clear Anodized	3/16"		2'

Material: Aluminum Stock Length: 24'

Unit: Foot Bulk: 24 Ft. Used By: Several Manufacturers



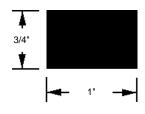
#### Flat Bar

Part Number Finish

11-2139B Med. Bronze Anodized 11-2139C Clear Anodized

Material: Aluminum Stock Length: 24'

Unit: Foot Bulk: 24 Ft. Used By: Several Manufacturers



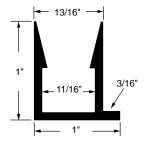
#### Flat Bar

Part Number Finish

11-2140B Med. Bronze Anodized 11-2140C Clear Anodized

Material: Aluminum Stock Length: 22'

Unit: Foot Bulk: 22 Ft. Used By: Several Manufacturers



## **Window Stop**

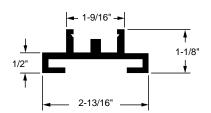
Part Number Finish

11-2126 Clear Anodized

Material: Aluminum Stock Length: 16'

Unit: Foot Bulk: 80 Ft. Used By: Several Manufacturers

•Rigid vinyl track, 11-2164, available separate (on this page).



## **Sliding Door Bottom Track**

Part Number

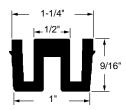
## 11-2165

Material: Aluminum Finish: Mill Stock Length: 22'

Unit: Foot Bulk: 66 Ft.

Used By: Zimmcor

•Bottom track, 11-2165, available (on this page).



## Rigid Vinyl Track for 11-2165

Part Number

#### 11-2164

Material: Rigid Vinyl Stock Length: 22'

Unit: Foot Bulk: 66 Ft.

Used By: Zimmcor

